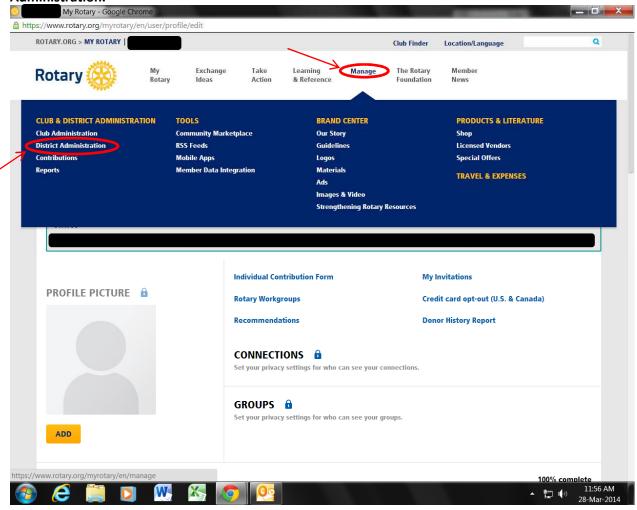


My Rotary – www.rotary.org/myrotary

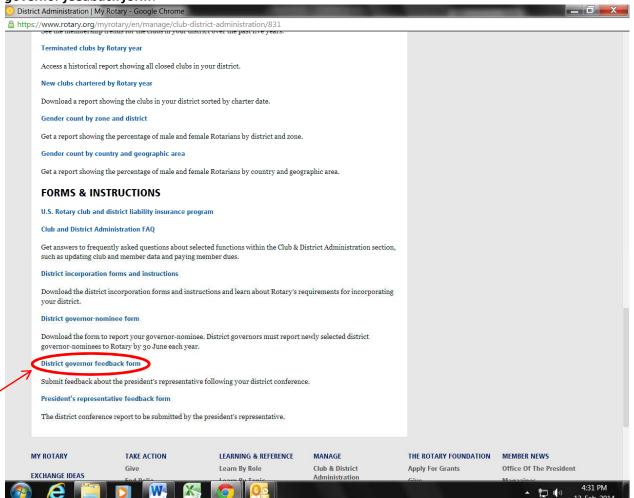
After signing into **My Rotary**, put your cursor over the **Manage** tab on the My Rotary tool bar. One of the categories displayed will be **Club and District Administration**. Under that category, click on **District Administration**.





My Rotary – www.rotary.org/myrotary

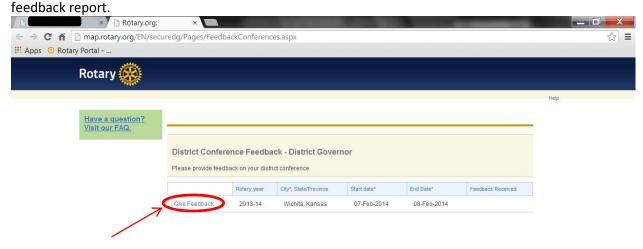
Scroll down the **District Administration** page to the **Forms and Instructions** section. Click on **District governor feedback form**.





My Rotary – www.rotary.org/myrotary

You will see a list of district conferences taking place this Rotary year. If the conference you are looking for does not appear, either the conference has not yet concluded or it took place in a prior Rotary year. Click on *Give Feedback* next to the appropriate conference to access the online District Governor



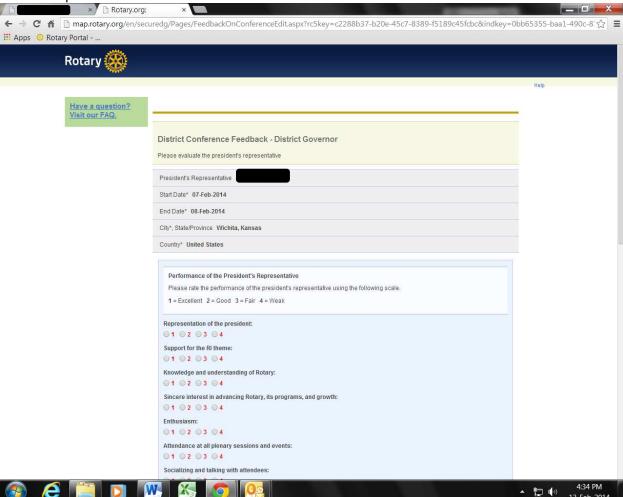
<u>Privacy</u> | Copyright © 2014 Rolary International





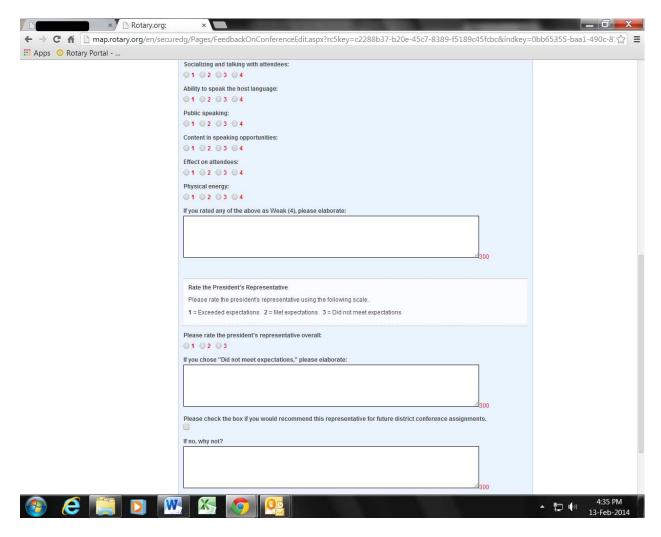
My Rotary – www.rotary.org/myrotary

The online feedback report will appear. Complete the report by rating the President's Representative in various categories. If you give a poor score to the representative in any category, please elaborate in the text boxes provided.



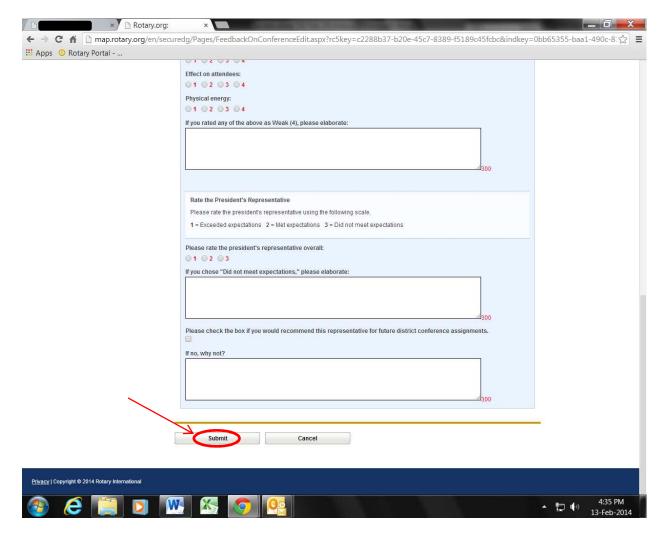


My Rotary – www.rotary.org/myrotary





My Rotary – www.rotary.org/myrotary



When you are finished, click *Submit*. You will be taken back to the conference list. If today's date now appears in the column **Feedback Received**, then the online feedback report was successfully submitted to RI.

